
CONSTRUCTION PRODUCTS

Ankerbolt Socket Bolt





INFORMATION

The Ankerbolt Socket Bolt is a self tapping anchor for use in a variety of base materials. The undercutting action provides a positive anchorage with no expansion forces.

- The Dual Thread allows for the use of M8 or M10 thread rod with the need for only one socket.
- The choice of M8 and M10 gives options for the diameter of threaded rod being used.

BASE MATERIAL

- Concrete C20/25 To C50/60
- Hollow Concrete Planks
- Solid Brickwork
- Concrete Block
- Natural Stone

APPROVALS

Load Bearing Capacity Of Fixings Under Fire Exposure



FEATURES

- Undercutting action
- Fast And Secure Installation
- Expansion Free
- · High Performance
- Reaction to Fire Class A1
- Fire Resistant Classification

- R120

RELATED PRODUCTS





M8 or M10

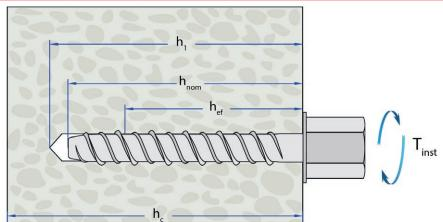
SDS+ Drill Bits

Hole Cleaning Pump

Threaded Rods

RANGE AND LOAD DATA

RANGE AND LOAD DATA (SOLID CONCRETE C20/25 AND HOLLOW CONCRETE PLANKS)										
Part Number	Drill Hole Diam (d _o)	Hole Depth (h ₁)	Overall Length (L)	Embedment Depth (h _{nom})	M8 Internal Thread Length (I _{Th})	M10 Internal Thread Length(I _{Th})	Across Flats (AF)	Design Tensile Resistance (N _{Rd})	Recommended Tensile Resistance (N _{Ra})	Tightening Torque (T _{inst})
	mm	mm	mm	mm	mm	mm	mm	kN	kN	Nm
Dual Thread										
JAB06/08SOCKET	6	50	75	40	12	15	17	3.3	2.3	25
Single Thread										
JAB06/08SOCM08	6	50	55	40	10	N/A	13	3.3	2.3	25
JAB06/08SOCM10	6	50	55	40	N/A	10	13	3.3	2.3	25





Unit 14 Teddington Business Park Station Rd., Teddington, Middlesex TW11 9BQ



Tel: +44 (0)20 8943 1800 Fax:+44 (0)20 8943 1140



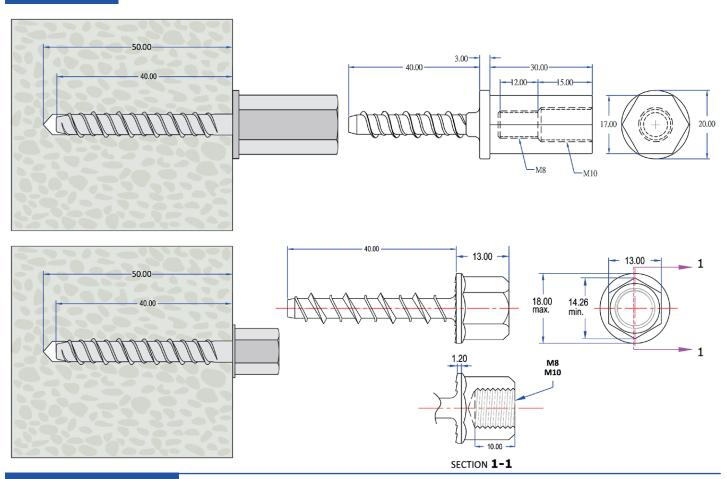




Ankerbolt Socket Bolt



DIMENSIONS



FIRE RESISTANCE DATA

FIRE RESISTANCE DATA							
Part Number	Thread Diameter	Fire Exposure Time (min)	Anchor Failure	Mode of Failure			
JAB06/08SOCKET	M08/M10 [*]	120	None	Threaded Rod			
JAB06/08SOCM08	M08	120	None	Threaded Rod			
JAB06/08SOCM10	M10 [*]	120	None	Threaded Rod			

^{*} The tests on M10 Grade 4.6 threaded rod were continued for 10min over the 120min standard fire curve time with failure of the threaded rod.

THREADED RODS LOAD TABLE

THREADED RODS LOAD TABLE						
Threaded Rod Steel Grade	Thread Diameter	Applied Load (kg)	Fire Exposure Time (min)			
Grade 4.6	M08	80	79			
Grade A4-70*	M08	80	90			
Grade 8.8	M08	80	120			
Grade 4.6	M10	80	120			
Grade A4-70*	M10	80	120			
Grade 8.8	M10	80	120			

^{*} Calculated based on the stress-strain relationship provided by EN1993-1-2 for stainless steel at elevated temperatures.







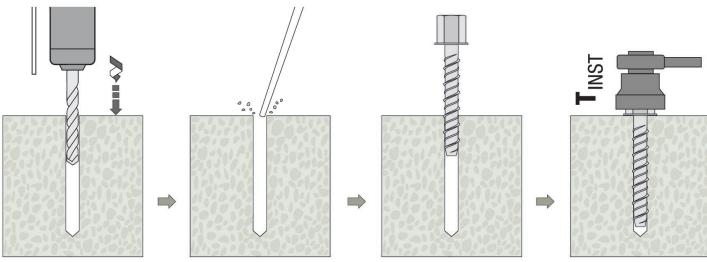




Ankerbolt Socket Bolt



INSTALLATION INSTRUCTIONS



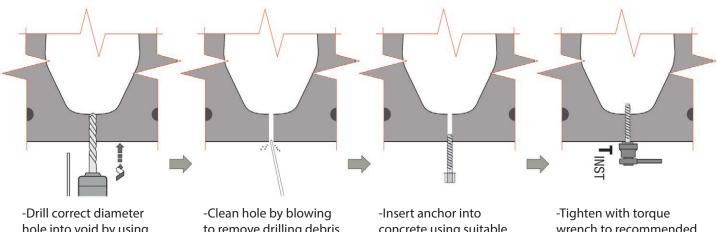
-Drill correct diameter hole to corresponding depth by using the rotary hammer drilling mode

-Clean hole by blowing to remove drilling debris and dust

-Insert anchor into concrete using suitable impact wrench

-Tighten with torque wrench to recommended torque

HOLLOW CONCRETE PLANKS INSTALLATION INSTRUCTIONS



hole into void by using the rotary hammer drilling mode

to remove drilling debris and dust

concrete using suitable impact wrench

wrench to recommended torque

For variations in structure thickness, reduced spacing and edge calculations download the free Anchor Calculation Program from www.jcpfixings.co.uk

